Tofte Manor Membership



Join us in building a community of like-minded seekers as a Tofte Manor member.

Membership is by approval and will be offered after the application process has been completed. It will only be offered to those dedicated and committed to a spiritual path.

BENEFITS:

- The opportunity to stay at Tofte Manor on a private retreat in our beautiful Sanctuary Cottage and one free yoga, meditation or crystal healing session during your stay.
- The free opportunity to visit Tofte manor on a personal visit without being part of a group event with access to the garden, the grounds, and the Labyrinths.
- Access to regular Members Zoom talks on various inspirational subjects.
- An invitation to the annual summer 'members only' gathering at Tofte Manor.
- Access to the Tofte Manor members directory.
- Star members will receive 5% discount on all retreat bookings.
- Early Bird access to Labyrinth Festival tickets



TOFTE MANOR Star & Earth



Map of Tofte Manor Grounds

ΰ

- 1. House
- 2. Parterre Garden
- 3. Sunken Garden
- 4. Formal Gardens
- Stone Lion
 Sphere Fountain
- Sphere Foundam
 Cedar of Lebanon
- Cedar of Lebanon
 Crimean Turkey Oak
- 9. Star Labyrinth
- 10. Swimming Pool

- Tennis Court
 The Earth Labyrinth
- 13. The Stables Courtyard
 - a. The Crystal Room
- b. Public Loos
- 14. Car Park
- 15. Hanging Pumpkin
- Dak 16. Fire Pit
 - 17. Yurt
 - 18. The Sanctuary

The Labyrinth Prayer

As I walk this labyrinth I ask that my heart Be fully opened and reconnected To the love of the earth mother Beneath my feet And that my spirit and soul be ignited In awe of the light of the Cosmic father above me


May these energies of love an light Mingle and marry In my heart, My consciousness and my whole being So that through me the cosmic father And earth mother may reunite In their blissful, creative dance Of Sacred Union



For further information please contact enquiries@toftemanor.co.uk

01234 781924 or 07787 155167 www.toftemanor.co.uk Tofte Manor, Souldrop Road, Sharnbrook, Bedfordshire MK44 1HH

TOFTE MANOR Labyrinths





TOFTE MANOR



Star & Earth

The Star Labyrinth

The Star Labyrinth was conceived with the help and guidance of the Universe and brought into being by Suzy Castleman. It was built by Havwood Landscapes, with input and advice from Jeff Saward and Kimberlev Lowell Saward. It was completed in October 2004.

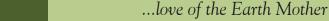
The Star Labyrinth faithfully copies the design of the labyrinth in Chartres

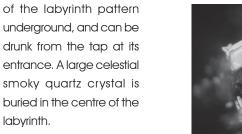
Cathedral in France and is mathematically and proportionally accurate. The design of the Chartres labyrinth has been dated around 1200, during the time of the Crusades. It was used during this period as a praver tool for those that could not afford to make the journey of pilgrimage to the Holy Land. As time has passed it has come to symbolise our personal journey to the Divine within us and much more.

The Star Labyrinth holds unique qualities, it incorporates all the elements in its design. Earth, Air, Fire and Water. Earth and Air lovingly surround and support us. When there is no naked flame, Fire is represented by the stainless steel mirrored tetrahedrons that surround the site. Water runs in six hundred metres of copper piping below the earth, creating a replica

...blending of spirit with matter...

The Earth Labyrinth



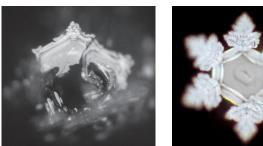


The labyrinth has been placed on the Earth in alignment with its magnetic energies on a north-south axis. You enter from the south with north ahead of you, east to your

labyrinth.

right and west to your left. In the Native American tradition these directions also represent the elements. The north representing Air, the south Fire, the east Water and the west Earth.

Samples of water entering and leaving the Tofte Labyrinth were sent to the Hado Life Laboratory of Professor Maseru Emoto in Lichtenstein for photographing. Professor Emoto has researched and written many books on water and its energy. He has discovered that good healthy energised water when frozen will always create a star shape based on the hexagon, a snowflake. Through photographing the frozen molecules of water he has been able to examine the shapes that water makes when it is placed in different environments. He has found that polluted, 'dead' or un-energised water forms a chaotic shape with no geometric structure.



Rising above this unique earth labyrinth sits a bronze sculpture by Domenic Welch, called 'Rising Form', an echo of the earth's calling to us to pay attention. Entering this labyrinth we are challenged to face our fears of darkness and let go, trust and dive into the mystery of the creative matrix. We are invited to have a conversation with Mother Earth and with ourselves.

The Earth Labyrinth is inspired by the sacred geometric form of the vesica piscis or the vulva, the yoni, the sacred entrance into the creatrix of the womb. As you walk to the centre of this seven-circuit labyrinth an underground passageway takes you into an earth chamber which sits in darkness and invites you into the stillness and creative energy of the Mother Earth womb. From darkness all life begins, out of the Void, out of a seed buried underground and out of our wombs.

At the very centre of the dark chamber rests a seat with a large quartz crystal buried underground that your feet sit upon. In the winter a little water rises into the chamber representing the nourishing amniotic fluid of the womb. In the summer it dries up



echoing the natural flow of nature's sap, above and below the earth as the seasons change.

These energetic forms connects us to the Light of the Solar Father, the divine creative spark of our Galaxy, and the love of the Earth Mother, the womb that gives this spark life, in a creative stream of Light fused with the Spirit of Love.

It is with this in mind that this labyrinth has been created. Open your hearts and enjoy!



